2020-21 REPORT ON INVESTIGATIONS PERFORMANCE KPIs as at 31 March 2021

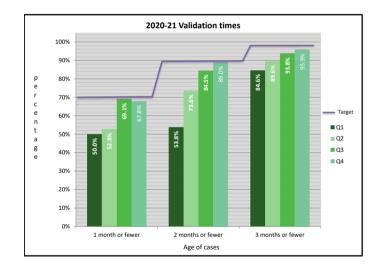
TIME TAKEN TO VALIDATE ALL APPLICATIONS

Description	Target QUARTER		QUARTER 1		TD
		Actual	Variance	Actual	Variance
I month or fewer	70%	50.0%	-20.0%	50.0%	-20.0%
2 months or fewer	90%	53.8%	-36.2%	53.8%	-36.2%
3 months or fewer	97%	84.6%	-12.4%	84.6%	-12.4%

Description	Target	QUARTER 2		Ϋ́	TD
		Actual	Variance	Actual	Variance
I month or fewer	70%	53.3%	-16.7%	52.8%	-17.2%
2 months or fewer	90%	77.4%	-12.6%	73.6%	-16.4%
3 months or fewer	97%	90.5%	-6.5%	89.6%	-7.4%

Description	Target	QUARTER 3		Y	TD
		Actual	Variance	Actual	Variance
I month or fewer	70%	87.9%	17.9%	69.1%	-0.9%
2 months or fewer	90%	97.2%	7.2%	84.5%	-5.5%
3 months or fewer	97%	98.6%	1.6%	93.8%	-3.2%

Description	Target	QUARTER 4		Target QUART		Ϋ́	ГD
		Actual	Variance	Actual	Variance		
I month or fewer	70%	65.6%	-4.4%	67.8%	-2.2%		
2 months or fewer	90%	96.2%	6.2%	89.0%	-1.0%		
3 months or fewer	97%	99.5%	2.5%	95.9%	-1.1%		



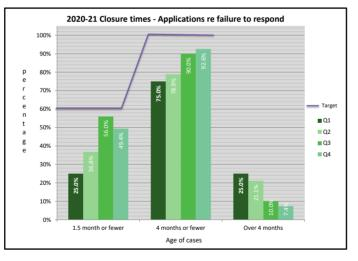
TIME TAKEN TO DECIDE VALID FAILURE TO RESPOND APPLICATIONS

Description	Target	QUARTER 1		Ŷ	TD
		Actual	Variance	Actual	Variance
1.5 months or fewer	60%	25.0%	-35.0%	25.0%	-35.0%
4 months or fewer	100%	75.0%	-25.0%	75.0%	-25.0%
Over 4 months	0%	25.0%	25.0%	25.0%	25.0%

Description	Target	QUARTER 2		Ŷ	TD
		Actual	Variance	Actual	Variance
1.5 months or fewer	60%	40.0%	-20.0%	36.8%	-23.2%
4 months or fewer	100%	80.0%	-20.0%	78.9%	-21.1%
Over 4 months	0%	20.0%	20.0%	21.1%	21.1%

Description	Target	QUARTER 3		Ŷ	ſD
		Actual	Variance	Actual	Variance
1.5 months or fewer	60%	67.7%	7.7%	56.0%	-4.0%
4 months or fewer	100%	96.8%	-3.2%	90.0%	-10.0%
Over 4 months	0%	3.2%	3.2%	10.0%	10.0%

Description	Target	QUARTER 4		Ŷ	ГD
		Actual	Variance	Actual	Variance
1.5 months or fewer	60%	38.7%	-21.3%	49.4%	-10.6%
4 months or fewer	100%	96.8%	-3.2%	92.6%	-7.4%
Over 4 months	0%	3.2%	3.2%	7.4%	7.4%



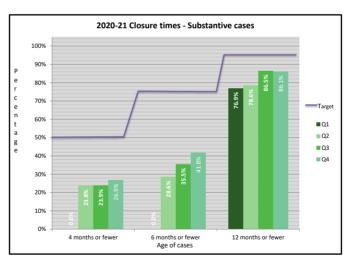
TIME TAKEN TO DECIDE VALID SUBSTANTIVE APPLICATIONS

Description	Target	QUARTER 1		Y	D
		Actual	Variance	Actual	Variance
4 months or fewer	50%	0.0%	-50.0%	0.0%	-50.0%
6 months or fewer	75%	0.0%	-75.0%	0.0%	-75.0%
12 months or fewer	95%	76.9%	-18.1%	76.9%	-18.1%

Description	Target	QUARTER 2		Ŷ	D
		Actual	Variance	Actual	Variance
4 months or fewer	50%	34.5%	-15.5%	23.8%	-26.2%
6 months or fewer	75%	41.4%	-33.6%	28.6%	-46.4%
12 months or fewer	95%	79.3%	-15.7%	78.6%	-16.4%

Description	Target	QUARTER 3		QUARTER 3 YT	
		Actual	Variance	Actual	Variance
4 months or fewer	50%	23.9%	-26.1%	23.9%	-26.1%
6 months or fewer	75%	43.7%	-31.3%	35.5%	-39.5%
12 months or fewer	95%	95.8%	0.8%	86.5%	-8.5%

Description	Target	QUARTER 4		Ŷ	D
		Actual	Variance	Actual	Variance
4 months or fewer	50%	35.8%	-14.2%	26.9%	-23.1%
6 months or fewer	75%	60.4%	-14.6%	41.8%	-33.2%
12 months or fewer	95%	84.9%	-10.1%	86.1%	-8.9%





TIME TAKEN TO DECIDE ALL APPLICATIONS

Description	Target	QUARTER 1		YTD	
		Actual	Variance	Actual	Variance
4 months or fewer	70%	42.6%	-27.4%	42.6%	-27.4%
6 months or fewer	85%	44.7%	-40.3%	44.7%	-40.3%
12 months or fewer	97%	87.2%	-9.8%	87.2%	-9.8%

Target	QUARTER 2		YTD	
	Actual	Variance	Actual	Variance
70%	56.4%	-13.6%	51.8%	-18.2%
85%	63.8%	-21.2%	57.4%	-27.6%
97%	87.2%	-9.8%	87.2%	-9.8%
	70% 85%	Actual 70% 56.4% 85% 63.8%	Actual Variance 70% 56.4% -13.6% 85% 63.8% -21.2%	Actual Variance Actual 70% 56.4% -13.6% 51.8% 85% 63.8% -21.2% 57.4%

Description	Target	QUARTER 3		YTD	
		Actual	Variance	Actual	Variance
4 months or fewer	70%	59.1%	-10.9%	55.4%	-14.6%
6 months or fewer	85%	69.3%	-15.7%	63.3%	-21.7%
12 months or fewer	97%	97.8%	0.8%	92.4%	-4.6%

Description	Target	QUARTER 4		YTD	
		Actual	Variance	Actual	Variance
4 months or fewer	70%	72.9%	2.9%	60.9%	-9.1%
6 months or fewer	85%	82.9%	-2.1%	69.5%	-15.5%
12 months or fewer	97%	93.0%	-4.0%	92.6%	-4.4%

